

May 18, 2021

In Today's Issue

- Recently, the number one question I receive when someone finds out I work in the investment world is whether they should buy Bitcoin, Ethereum, or Dogecoin. This Main Street curiosity is most likely a symptom of astronomical short-term gains. However, if I'm getting questioned about it several times a week, then you likely are as well. So, in this Alpha issue, I want to help prepare you to talk with clients about this asset class and offer responsible strategies for investment if it makes sense as part of their financial plan. That way you are armed with the tools and knowledge to make practical decisions in a collaborative manner.
- Understanding the Key Crypto Players. We provide a table of the top 10 crypto currencies by market cap, and we explain with Ethereum has surged and why many consider it more useful than Bitcoin.
- What Are Non-Fungible Tokens (NFTs)? We explain what they are (and provide an analogy that helps clients understand their value) and dive into why many think they are the future of the online collector marketplace.
- Conventional Investment Applications: Direct Crypto Exposure: GBTC (Greyscale Bitcoin Trust) and ETHE (Grayscale Ethereum Trust). These two ETFs are currently the best options for regular investors to get exposure to these crypto currencies.
- Conventional Investment Applications: The Crypto "Brokers": COIN (Coinbase Global) and VYGVF (Voyager Digital). These are essentially the crypto version of a Fidelity, Charles Schwab, or TD Ameritrade. COIN is a profitable business while VYGVF offers more risk, but also more return.

The Crypto Craze Updated

Near the end of last year, we did a deep dive into the world of Bitcoin and how to responsibly own it in your client accounts. We initially viewed that report as an educational tool and potential conversation starter for a non-traditional asset class with mounting worldwide interest.

It came as somewhat of a surprise how much positive feedback was generated from that single topic, and the resulting conversations that were sparked thereafter. It was clear then, as it is today, that clients are extremely interested in the world of digital currencies, the blockchain, and associated resources. We are seeing those trends develop through price expansion, volume accumulation, and specialized cryptocurrency trading account openings.

There will always be those that scoff at cryptocurrencies as a "new age fad" that is destined for destructive wealth effects. Charlie Munger of Berkshire Hathaway fame may be one of the most ardent dissenters of crypto. He recently opined that Bitcoin's rise is "disgusting and contrary to interests of civilization." Hey, tell us how you really feel, Charlie.

The veracity of this claim remains to be seen, although Mr. Munger's viewpoint is becoming a smaller minority by the day as more conventional financial institutions, professional investors, and media attention gravitate towards the digital realm. The reality is this unconventional method of asset storage and transfer is slowly developing more commonplace applications that are (or soon will be) relevant for advisors and their clients.

Furthermore, there are a growing number of new developments within the digital currency world that are capturing the attention of people that have never been traditional investors in the past. Six months ago, almost no one had heard of Dogecoin and Non -Fungible Tokens (NFTs). Today, they are getting airtime and analysis on CNBC like blue-chip Dow Jones Industrial Average components. According to <u>Coinmarketcap.com</u>, the total combined value of all global cryptocurrency markets has skyrocketed to nearly \$2.4 trillion. That's roughly three times the last peak cycle that occurred back in late 2017 when Bitcoin was practically the only game in town.

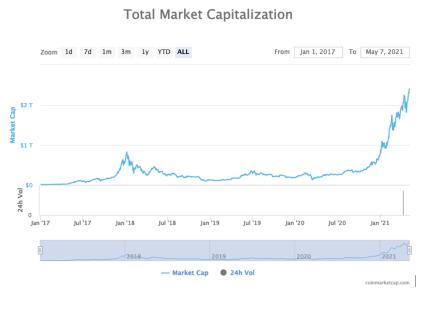
This Main Street curiosity is most likely a symptom

of astronomical short-term gains. However, if I'm

getting questioned about it several times a week, there is no doubt that you are as well. I want to prebut you should be familiar with the 10 largest circulating tokens by size. The table below lists each coin by market cap.

Some notable observations on this list include the

It wasn't that long ago that friends or acquaintances used to ask my opinion about a particular stock they stumbled upon. Now the number one question I receive when someone finds out I work in the investment world is whether they should buy Bitcoin, Ethereum, or Dogecoin.



obvious standout that Bitcoin is still the reigning king in total market cap size. There are currently over 18 million bitcoins in circulating supply with a maximum cap of 21 million. That puts the total value of all bitcoins at more than \$1 trillion globally at the current price of over \$58,000 per coin as of May 7.

Those that are bullish on crypto currency assets often point to the supply constraint as a natural inflationary component. Essentially, the world will reach a point where every coin has been mined and

pare you to talk the talk with clients about this asset class and offer responsible strategies for investment if it makes sense as part of their financial plan. That way you are armed with the tools and knowledge to make practical decisions in a collaborative manner.

Name	Ticker	Price	Market Cap
Bitcoin	BTC	\$ 58,258.00	1,087,637,944,224
Ethereum	ETH	\$ 3,809.00	438,773,894,107
Binance Coin	BNB	\$ 647.00	99,437,465,865
Dogecoin	DOGE	\$ 0.65	85,023,330,201
Tether	USDT	\$ 1.00	55,262,183,191
XRP	XRP	\$ 1.56	54,532,913,904
Cardano	ADA	\$ 1.58	50,588,397,005
Pokadot	DOT	\$ 39.07	36,537,416,409
Bitcoin Cash	BCH	\$ 1,356.00	25,127,744,440
Litecoin	LTC	\$ 338.00	22,486,803,584

ual account. Once that happens, the natural economics of demand ebb and low will be the sole determining factor n price fluctuations. That's a primary factor for extraordinary analyst price targets n the six and seven digits for this bellwether digital asset.

is held in an individ-

Understanding the Key Players

A well-known website such as the coinmarketcap.com lists more than 5,000 individual cryptocurrency prices and their relevant trading sizes. You certainly don't need to know all of them by name, The ascending challenger in the crypto market is a name you have probably heard with increasing frequency. Ethereum is nearing a market cap of \$500 billion and has rapidly gained notoriety for its distinctive characteristics when matched up against Bitcoin. The two assets are alike in that they are considered digital currencies traded via online exchanges or stored in cryptocurrency wallets. Both operate via a decentralized network and make use

Ethereum dwarf Bitcoin." He went on to add, "the utilization of Ethereum is much higher."

of a distributed ledger known as a blockchain.

However, an attribute that Ethereum boasts as a differentiator is that it is essentially an openended software platform that features its own cryptocurrency called Ether. Its goal is to become a global platform for decentralized appli-



Investors seem to agree with Cuban's analysis in the shortterm. The price of this crypto asset has soared nearly 400% with millions of transactions daily according to coindesk.com.

Another cryptocurrency that has risen to improbable prominence is Dogecoin, which was started as a joke

users all over the world to create and run software insulated from interference.

Many experts refer to Ethereum as "Bitcoin 2.0" because its underlying technology and real-world applications are far more robust. The technology is utilized in DeFi (or decentralized finance) applicaabout a popular internet meme. Doge (pronounced "Dohj") is now the fourth largest cryptocurrency by market cap and has no cap on the maximum supply of coins that can be produced.

This coin has essentially become the equivalent of a middle finger to the traditional finance establish-

tions as well as NFTs, which we will describe in more detail shortly.

Unlike Bitcoin, there is no max supply of Ethereum that would constrain usage. The volume and operational efficiency come from the Ether community that are utilizing this platform. Billionaire investor Mark Cuban recently opined on



ment by those who identify with anti-Wall Street sentiments. Even popular culture figures such as Elon Musk have tweeted about this nascent coin recently, which tends to create spikes in its price patterns.

Dogecoin is probably the ultimate symbol of risk sentiment when experts

this topic in a CNBC interview by stating that "the number of transactions and the diversity of transaction types along with the development efforts in

caution about investors being prepared to lose all their money in cryptocurrencies. There is (as of yet) no real-world application or value-added characteristics for this token. However, that doesn't dismiss

cations that allow

the tremendous price appreciation that has occurred this year due to risk-seeking investors jumping on the bandwagon. Nevertheless, no matter how many times it's reproduced or copied, you own the unique token for this asset and can sell it to someone else in the future. Many hope that this form of digital wealth aggrega-

tion and transfer will be-

come the future of the

online collector market-

Dogecoin has soared more than 13,000% since the start of 2021 and continues to be one of the top performing cryptocurrencies of the year. Despite that eyepopping surge, my advice would be to avoid the craze that this speculative asset has imparted in favor of less volatile offerings.

What Are Non-Fungible Tokens (NFTs)?

If you're like me, you probably thought "what the heck does nonfungible mean?" when you initially heard about this unique nomenclature of NFTs. Essentially, non-fungible means that something is unique and not able to be replicated. It's a one-

of-a-kind asset that cryptocurrency investors have been going crazy over lately.

Think of NFTs like an art or sports collector that is purchasing physical assets in exchange for money. Except the entire thing takes place online with the exchange of cryptocurrencies for a distinctive digital asset. Most NFTs are part of the Ethereum blockchain and are generally digital works of art. It can be anything from drawings to pictures, music, or a piece of digital history like a tweet.

The interesting part about NFTs is that you essentially own the original piece of art, but people can view or download it as many times as they want. place. Now, if this is still not clear, it may help to think about NFTs via a baseball card analogy. You can have a picture of a 1952 Mickey Mantle card like the one here, or you can actually own the original that recently sold for \$2.88 million. When you own the NFT, you own the original, not just a duplicate.

> In our opinion, it's too early to fully assess the opportunities in the NFT market and the resulting investment paradigm that will result from its success or failure. That is why we are watching from afar with the understanding that there is still a lot more to understand

and develop in this realm.

Conventional Investment Applications

Investors that want to own a cryptocurrency such as Ethereum can do so by directly opening a trading account with a specialty broker such as Coinbase, eToro, Kraken, or Binance. This will allow them to place money in the account and trade in or out of the asset like a conventional stock or bond. This method will conceivably take investment dollars away from your sphere of influence, which isn't always the most preferred method of administration.



Copyright 2021, Kinsale Trading LLC. All Rights Reserved. www.sevensreport.com

There are also several popular hybrid vehicles that are publicly traded on OTC markets. The **Grayscale Bitcoin Trust (GBTC)** has become renowned within the Bitcoin community as a means of owning an institutional trust backed by the crypto asset. While it's often misidentified as an exchange-traded fund, it's actually an SEC reporting company with limita-

tions on its scale and efficiency.

There is an equivalent for singular access to the Ethereum token via the **Gray**scale Ethereum Trust ETH (ETHE). This vehicle allows investors in conventional brokerage accounts to purchase a pool of assets backed by Ethereum. The advantage is that you

don't have to separately buy, store, and secure this cryptocurrency. Furthermore, the ETHE pool has \$11 billion in assets under management and charges a sponsor's fee of 2.5% annually.

An obligatory word of caution for investors in these vehicles is that they trade more like a closed-end fund due to their static share size. Therefore, the market price can trade at a premium or discount to the net asset value of the underlying holdings. The fund doesn't create and redeem blocks of shares like an exchange-traded fund, which means that price patterns won't always perfectly match the base currency on a daily, weekly, or monthly basis. Case in point, the price performance of ETHE is 126% on a year-to-date basis as compared to 411% for the pure Ethereum price.

Publicly traded investment trusts such as GBTC and ETHE are usable tools for those that are adamant about gaining exposure to this unconventional asset class in their brokerage accounts. However, their notable flaws include high management costs and trading inefficiencies that may rub ETF aficionados the wrong way. Make sure you diligently outline these imperfections with clients before deciding to add them to the portfolio.

Most market experts believe we will eventually see a crypto-backed ETF that will provide greater transparency, liquidity, and cost-efficiency in this space. In fact, S&P Dow Jones recently launched three new

indexes that track the performance of digital currencies. These include the S&P Bitcoin Index, S&P Ethereum Index, and S&P Cryptocurrency MegaCap Index. The benchmarks will track price data from New York based virtualcurrency company Lukka.

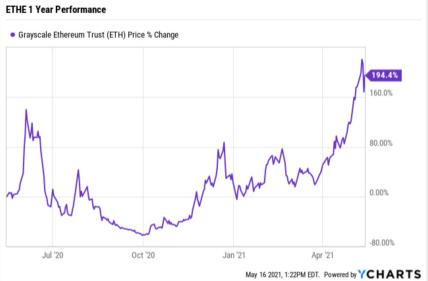
S&P seems to have

moved one step closer to a structure that would seamlessly underly a diversified ETF. The remaining step is for regulators and banks to get on board for final approval and implementation.

There are also "picks and shovels" plays on the cryptocurrency markets that are becoming more established for conventional investors to own and embrace. The most developed opportunity may well be a newly minted public company with an established history in the exchange of digital assets.

Coinbase Global Inc (COIN) made its April debut on the NASDAQ via a direct listing that was heralded as one of the largest IPOs of 2021. It is now a legitimate contender for all stock market investors to own as a combination of financial services and technology play within the cryptocurrency economy. The primary business purpose of Coinbase is as a platform for retail and institutional holders to invest, store, earn, and spend crypto assets.

What's intriguing about the Coinbase story is that normally you would expect a hyper-growth fintech company to be burning cash, and likely deep in the



red as it tries to scale its business for long-term success. The exact opposite is true in this instance.

The 2020 explosion in cryptocurrency trading, new account openings, and positive price trends allowed Coinbase to more than double its revenue to \$1.28 billion last year. That generated a positive net income of over \$100 million and they were able to double their cash reserves in 2020 as well. The company recently reported in Q1 2021 a total of 56 million verified users.

The stock is now trading with a total market capitalization of \$52 billion, which many bullish cryptocurrency analysts think is on the low side if the bull

VYGVF 1 Year Performance

market in digital tokens continues to expand this year. It's also worth noting that Coinbase is a story that clients can easily understand. The business model is essentially the crypto version of a Fidelity, Charles Schwab, or TD Ameritrade. Companies that have long histories of successful and stable financial ser-

 Voyager Digital Ltd Price % Change 15.00K% 5.00K% 0.00% Jul '20 Oct '20 Jan '21 Apr '21 May 16 2021, 1:24PM EDT. Powered by YCHARTS

tional Data Sharing ETF (BLOK) and other nextgeneration financial services funds soon.

Bottom line: The investment narrative with Coinbase is all about transactional exposure to the crypto economy without the high risk in pure play digital currencies. You own a legitimate company with regulated financial activity that is easy to understand. It may not ultimately experience the same hyper volatility as Bitcoin or Ethereum, but you are certainly going to experience the halo effect from these markets.

The biggest risk with a company such as Coinbase is that they experience a data breach or hack that

> wipes out their client accounts and damages their reputation. There is no FDIC or SIPC protection in the cryptocurrency space. The deregulated nature of the transactions that is so attractive to the anti-Wall Street crowd is also their largest peril in the event their data is stolen by nefarious actors.

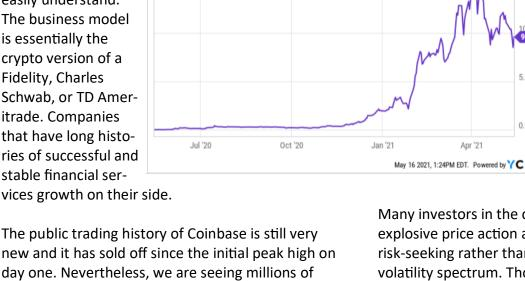
The public trading history of Coinbase is still very new and it has sold off since the initial peak high on day one. Nevertheless, we are seeing millions of shares trade daily with a deep well of liquidity for professional investors. Several active ETFs have already picked up on this new opportunity as well. Cathie Wood's ARK Innovation ETF (ARKK) has nearly 3% of its portfolio in COIN and the ARK Fintech Innovation ETF (ARKF) is building a position as well.

Additionally, it's expected that more traditional smart-beta index ETFs will be adding this stock to their portfolio at the next rebalancing opportunity. Look for it to show up in the Amplify Transforma-

Many investors in the crypto space are in it for the explosive price action and want to be more on the risk-seeking rather than risk-aversion end of the volatility spectrum. Those investors may be drawn to smaller, hyper-growth opportunities that are high-risk/high-reward plays.

If that sounds like one or two of your clients, you may want to consider an upstart company in the crypto trading world. One such opportunity is a Canadian-based stock trading on the OTC markets in the United States by the name of Voyager Digital (VYGVF).

According to Voyager's most recent April 2021 investor presentation, the company boasts over \$2.4



billion in assets under management spread among 58 available cryptocurrencies. That's up from just \$5 million in assets in December 2019. The company also reported more than 2 million trades on its platform in February 2021 as it continues to demonstrate exponential user growth.

Voyager bills itself as a leader in the field of crypto with a diverse array of investable products, interestbearing assets, commission-free trades, and unaffiliated exchange routing. It describes its exchange as being extremely secure, fast, and accessible to a global client base.

Investors have clearly taken note of the surging growth behind Voyager Digital as well. The stock has gained nearly 375% since the start of the year and 9,610% in the last 52-weeks. The current market cap of VYGVF stands at just under \$2.4 billion at today's share price of \$18.50.

While the company is still in the red in terms of its net income, the surging revenue statics are narrowing the gap in financial efficiency. The Voyager business model demonstrates the capability to be a scalable and successful enterprise if the current trajectory of growth is sustained.

Being that the company is still trading on the OTC markets, it's still very much a speculative opportunity that has the potential for enhanced volatility. Investors should temper their expectations with smaller position sizes to mitigate this risk and be prepared that price action will be unpredictable.

Voyager is likely to experience similar peripheral or halo effects from the price movement of major benchmark cryptocurrencies in addition to its reported financial and user growth statistics.

Conclusion

We foresee digital currencies continuing to expand their footprint among a wide variety of demographics. There is clearly much more room for growth in the professional financial services world in addition to capturing the attention of Main Street families. There are certain dynamics of this asset class that are appealing in their unconventional nature and are likely to spur further trading activity.

Our plan is to keep you updated on the developments in the space with sensible and real-world opportunities that you can implement in your client accounts. Expect to hear more from us in the future on this topic as additional updates are warranted.

Best,

Tom

Disclaimer: Sevens Report Alpha is protected by federal and international copyright laws. Kinsale Trading, LLC is the publisher of the newsletter and owner of all rights therein, and retains property rights to the newsletter. The Newsletter may not be forwarded, copied, downloaded, stored in a retrieval system or otherwise reproduced or used in any form or by any means without express written permission from Kinsale Trading LLC. The information contained in Sevens Report Alpha is not necessarily complete and its accuracy is not guaranteed. Neither the information contained in Sevens Report Alpha or any opinion expressed in Sevens Report Alpha constitutes a solicitation for the purchase of any future or security referred to in the Newsletter. The Newsletter is strictly an informational publication and does not provide individual, customized investment or trading advice to its subscribers. SUBSCRIBERS SHOULD VERIFY ALL CLAIMS AND COMPLETE THEIR OWN RESEARCH AND CONSULT A REGISTERED FINANCIAL PRO-FESSIONAL BEFORE INVESTING IN ANY INVESTMENTS MENTIONED IN THE PUBLICATION. INVESTING IN SECURITIES, OPTIONS AND FUTURES IS SPECULATIVE AND CARRIES A HIGH DEGREE OF RISK, AND SUB-SCRIBERS MAY LOSE MONEY TRADING AND INVESTING IN SUCH IN-VESTMENTS.

<u>Fund/Stock</u>	<u>Strategy</u>	<u>Date</u>	<u>Total Re-</u> <u>turn</u>	Benchmark Perfor- mance Since Issue Date
<u>Index Rebal</u> KWEB (KraneShares CSI China Internet ETF)	KWEB is an index rebalance play based on major Chinese internet and ecommerce companies (China N-shares) being added to FTSE Emerging Market Indices between Sep 2017 and June 2018. KWEB is our conduit to front-run huge index funds that will be forced to buy its underlying holdings. What to do now: We closed KWEB on June 15th (last leg of rebal). It's still viable as a long-term holding.	lssue 1: 8/17/17 8/24/17	KWEB: 21.46% (closed)	ACWX: 6.93% (through KWEB close date)
<u>Smart Beta Pioneer</u> RSP (Invesco S&P 500 Equal Weight ETF)	From an index standpoint, S&P 500 Equal Weight has mas- sively outperformed S&P 500 (cap weight) over the long term (392% vs. 158% over the last 18 years). RSP has lagged recent- ly due to tech sector outperformance. That presents a short- term dislocation and opportunity to buy RSP at a discount to SPY. What to do now: Buy.	lssue 2: 9/7/17	RSP: 72.20%	SPY: 81.74%
Self-Driving Car Bas- ket SNSR (Global X Inter- net of Things ETF) ROBO (ROBO Global Robotics & Automa- tion Index ETF) AMBA (Ambarella) QCOM (Qualcomm)	Massive changes to the auto industry, including self-driving technology, are closer to the mainstream than most investors think. The foundational changes to the auto industry could be the next "Megatrend" in investing to provide outperformance for years to come. There is no pure play "self-driving" ETF yet, but SNSR and ROBO offer exposure to many tech companies that are best- positioned in the space. AMBA and QCOM are two of the better stocks with unique exposure to the growing self-driving car industry. What to do now: Buy the ETFs. We closed QCOM a month and a half after the Broadcom takeover announcement for a quick, sizable gain.	lssue 3: 9/21/17	SNSR: 86.62% ROBO: 69.20% AMBA: 107.30% QCOM: 23.20% (closed)	SPY: 79.01% SPY: 19.93% (through QCOM close date)
<u>Electric Car Battery</u> <u>Plays</u> LIT (Global X Lithium & Battery Tech ETF) ALB (Albemarle)	The trend towards the widespread adoption of electric cars is accelerating, with U.S. auto companies planning massive roll outs and several countries putting end dates on the internal combustion engine. From an investment angle, the key here is better technology, specifically lithium. LIT is a lithium ETF. ALB is one of the lead- ing lithium plays in the market. What to do now: Long-term investors can buy now. But, as we said in the issue, LIT and ALB ran up big following China's electric car decision. Both have sold off since. The growth opportunity is years, if not decades, ahead.	lssue 3: 9/21/17	LIT: 79.86% ALB: 30.40%	SPY: 79.01%
Dividend Growth DIVY (Reality Shares DIVS ETF) REGL (ProShares S&P MidCap 400 Dividend Aristocrats ETF) SMDV (ProShares Russell 2000 Dividend Growers ETF)	Historically, dividends are responsible for half of the market's total return. They are an essential component of long-term outperformance. While most investors choose high-yielding dividend stocks, our research shows dividend growth stocks can generate better long-term returns. DIVY is the only ETF that isolates pure dividend growth. This ETF is a fixed income alternative that should provide steady single-digit returns with low volatility and true diversification. REGL and SMDV are ETFs that provide exposure to the "Dividend Aristocrats" of tomorrow. What to do now: Buy.	lssue 4: 10/4/17	REGL: 50.74% SMDV: 27.10%	AGG: 13.85% MDY: 59.10% IWM: 58.09%
<u>Merger Arbitrage</u> GABCX (Gabelli ABC Fund) MNA (IQ Merger Arbitrage ETF)	Merger arbitrage is a time-tested hedge fund strategy. It seeks to profit from the timely completion of mergers, takeo- vers and corporate re-orgs. The strategy has produced solid absolute returns with low correlations to stocks and bonds. GABCX and MNA are the two best-performing—and cheap- est—options to invest in this space. What to do now: Buy.	lssue 5: 10/17/17	GABCX: 11.22% MNA: 11.71%	AGG: 13.63%

<u>Fund/Stock</u>	<u>Strategy</u>	<u>Date</u>	<u>Total Re-</u> <u>turn</u>	Benchmark Perfor- mance Since Issue Date
<u>Special Dividends</u> List of 24 stocks	Screened 17,070 stocks to arrive at 24 stocks that have con- sistently paid large special dividends. Investors can't see the true yields on these stocks because they're missing from finan- cial websites. Our elite list has yields ranging from 50% to 600% higher than the S&P 500's yield. What to do now: Buy (multiple ways to implement in issue).	lssue 6: 10/31/17	Basket of stocks (avg.): 7.37%	50% SPY/50% AGG: 3.77%
<u>Global Value</u> GVAL (Cambria Glob- al Value ETF)	A fundamentally-focused deep value strategy that uses a cyclically-adjusted valuation composite to evaluate 45 global countries for investment. GVAL captures the cheapest countries and the cheapest stocks in those specific countries, too. What to do now: Buy.	lssue 9: 12/12/17	GVAL: 2.68%	ACWX: 25.95%
<u>"Backdoor" Hedge</u> Fund Investing List of 10 stocks	It's almost impossible for investors to access the world's best hedge fund managers. Either their funds are closed, the mini- mums are too steep (in the millions), or the fees are outra- geously high ('2 & 20'). We found 10 little-known ways to access ace managers who have produced Buffett-like returns. What to do now: Buy (multiple ways to implement in issue).	lssue 10: 12/27/17	Basket of stocks (avg.): -5.09%	50% SPY/50% AGG: 1.30%
EM & FM Bonds EMB (iShares JPM USD Emerging Mar- kets Bond ETF) EMLC (VanEck JPM EM Local Currency Bond ETF) EBND (SPDR Bloom- berg Barclays Emerg- ing Markets Local Bond ETF) AGEYX (American Beacon Global Evolu- tion Frontier Markets Income Fund)	Most investors have no allocation to fixed income outside the U.S., but we think it's worth serious consideration. Emerging and frontier debt funds have yields 2X, 3X, and 4X the yields of traditional fixed income investments low correlations to major asset classes and healthier fundamentals (lower debt- to-GDP ratios, faster-growing economies, and better de- mographics) from a country perspective. EMB (emerging market debt hard currency), EMLC/EBND (emerging market debt local currency), and AGEYX (actively- managed frontier market debt) are all attractive options. What to do now: Buy.	Issue 11: 1/9/18	EMB: 10.86% EMLC: -1.02% EBND: 1.38% AGEYX: 15.80%	AGG: 14.16%
<u>"Blockchain" In-</u> <u>vesting</u> BLOK (Amplify Trans- formational Data Sharing ETF) BLCN (Reality Shares Nasdaq NexGen Economy ETF)	Blockchain, the technology behind cryptos, has the potential to change many industries. Having the right exposure to com- panies using or pioneering the use of blockchain, offers sub- stantial long-term growth opportunities. Not only did we break the story on the first two blockchain ETFs (BLOK and BLCN) ahead of every financial media outlet, we also provided a sneak peek at their top holdings and a blockchain primer. What to do now: Buy (multiple ways to implement in issue).	lssue 12: 1/16/18	BLOK: 176.50% BLCN: 106.50%	SPY: 60.40%
<u>"Active" Bond ETFs</u> BOND (PIMCO Active Bond ETF) TOTL (SPDR Dou- bleLine Total Return Tactical ETF) FTSL (First Trust Sen- ior Loan Fund)	Studies show actively-managed fixed income funds have been much more successful at beating benchmarks than actively- managed equity funds. In addition, the "Agg" has changed for the worse over time: higher duration, lower yield, and less diversification. These three active bond ETFs—with better statistics and all-star portfolio management teams—stand a good chance at beating the Agg going forward. What to do now: Buy.	lssue 14: 2/20/18	BOND: 17.06% TOTL: 11.76% FTSL: 12.85%	AGG: 16.02%

<u>Fund/Stock</u>	Strategy	<u>Date</u>	<u>Total Re-</u> <u>turn</u>	Benchmark Perfor- mance Since Issue Date
<u>Cash Alpha</u> FPNIX (FPA New In- come)	FPNIX has generated positive returns for 33 straight years. No other non-government bond fund can boast of an equivalent track record. We also featured "MaxMyInterest," which pro- duces 140 to 150 basis points of alpha versus traditional cash vehicles (MMAs, MMFs, and CDs). Max also increases FDIC insurance and can give advisors visibility to held-away cash. What to do now: Buy (Max is also an excellent cash manage- ment solution).	lssue 15: 3/6/18	FPNIX: 9.05%	BIL: 3.95%
<u>Index Rebal</u> KBA (KraneShares Bosera MSCI China A Share ETF)	KBA is an index rebalance play based on the inclusion of Main- land Chinese equities (A-shares) into MSCI Global Standard Indexes. The first two steps will take place on June 1st and September 1st. KBA is our gateway to front-run massive index funds that will be forced to buy its underlying holdings. What to do now: Buy.	lssue 16: 3/20/18	KBA: 34.27%	ACWX: 22.91%
<u>Anti-Trade War</u> QABA (First Trust Nasdaq ABA Commu- nity Bank Index Fund)	QABA is a play to protect against trade war ramifications (97% of its sales are U.Ssourced). Additionally, it should also be a beneficiary of U.S. tax reform, in that, smaller U.S. com- panies should capture most of the 35% to 21% corporate tax cut. We also featured three more ETFs (AMCA, AIRR, KRE) and two exclusive stock screens—run through Cap IQ—for advisors to share with clients who have trade war concerns. What to do now: Buy.	lssue 18: 4/17/18	QABA: 15.94%	SPY: 63.74%
Foreign Small Caps VSS (Vanguard FTSE All-World ex-US Small -Cap ETF) DLS (WisdomTree International Small- Cap Dividend Fund)	Most advisors don't allocate to international small caps. But, we think they should reconsider. This hidden asset class holds several advantages over its U.S. equivalents: cheaper valua- tions, less volatility, lower correlations, higher dividend yields, and past outperformance. We highlight multiple individual ETFs, ETF combinations, and actively-managed mutual funds that do the trick. What to do now: Buy.	lssue 19: 5/1/18	VSS: 22.39% DLS: 9.01%	EFA: 22.02%
<u>Disruptive Innovation</u> ARKK (ARK Innova- tion ETF)	Investing in the "cornerstone themes of disruptive innovation" has resulted in huge profits over time (think Amazon, Apple, and Netflix). ARK sees current investment opportunities in innovation platforms, such as automation, energy storage, DNA sequencing, next generation internet, blockchain tech- nology, etc. ARK's top innovation-based themes are all repre- sented in ARKK. In 2017, ARKK was the #1 performing ETF (excluding leveraged and inverse ETFs) with a return of 87%! What to do now: Buy.	lssue 20: 5/15/18	ARKK: 190.7%	SPY: 63.16%
<u>Buybacks</u> PKW (Invesco Buy- Back Achievers ETF)	Companies with meaningful share count reduction have out- performed over the long term with lower volatility. Currently, U.S. companies are flush with cash due to tax cuts and repatri- ation. In turn, share repurchases broke a new record in Q1 2018 and they're on pace to set a new record for 2018. PKW is the premier ETF to profit from buybacks (largest asset base and longest history). We also featured four alternative ETFs (SPYB, TTFS, DIVB, SYLD) and some individual stock lists. What to do now: Buy.	lssue 21: 5/29/18	PKW: 64.67%	SPY: 64.42%
<u>"FANG and Friends"</u> of Emerging Markets EMQQ (Emerging Markets Internet & Ecommerce ETF)	"By 2025, annual consumption in emerging markets will reach \$30 trillion—the biggest growth opportunity in the history of capitalism."—McKinsey & Company. The combination of four major forces in emerging markets make this a great invest- ment setup: favorable demographics, increasing smartphone availability, surging wireless broadband and Wifi access, and the globalization of the capital formation process. EMQQ is the best ETF to invest in this great confluence. We also fea- tured three alternative ETFs (ECON, KWEB, KEMQ). What to do now: Buy.	lssue 23: 6/26/18	EMQQ: 76.81%	EEM: 32.82%

<u>Fund/Stock</u>	Strategy	<u>Date</u>	<u>Total Return</u>	Benchmark Perfor- mance Since Issue Date
<u>Micro Caps</u> <u>IWC (I-Shares Micro- Cap ETF)</u>	Small caps outperformed until this most recent pullback, but while allocations to that sector of the market are rising, micro-caps, a sub-set of small caps, remain generally over- looked. Micro caps remain an overlooked, under-researched, and under-allocated part of the small cap universe that can offer diversification and outperformance (micro caps are perenni- al takeover candidates).	7/10/18	IWC: 39.97%	IWM: 39.27%
The Future of Con- sumer Spending IBUY (Amplify Online Retail ETF) FINX (Global X FinTech ETF) IPAY (ETFMG Prime Mobile Payments ETF)	The way U.S. consumers purchase goods is changing— rapidly. And, getting "pure play" exposure to the rise to on- line retailers and to the growth of mobile payments could be similar to investing in credit cards back in the mid-80's. There are few other established corners of the market that offer this type of growth potential.	7/24/18	IBUY: 143.4% FINX: 68.52% IPAY: 75.41%	SPY: 56.33%
Floating Rate Funds FLOT (I-Shares Floating Rate Bond ETF USFR (Wisdom Tree Floating Rate Treas- ury Fund) SRLN (SPDR Black- stone / GSO Senior Loan ETF EFR (Eaton Vance Floating Rate Trust)	Despite stubbornly high bonds/low yields, bonds are still now in a longer term bear market, and there exist few non- inverse bond alternatives that can produce absolute gains in a falling bond environment. Floating rate ETFs rise as bond yields fall and offer absolute return potential in bond portfolios, and are an important tool in constructing client bond portfolios in a rising rate environment.	8/6/18	FLOT: 5.06% USFR: 3.38% SRLN: 11.63% EFR: 20.42%	AGG: 15.22%
Content Is King PBS (Invesco Dynam- ic Media ETF) IEME (Ishares Evolved U.S. Media & Entertainment ETF) XLC (Communications services SPDR) DIS (Disney)	How generational changes in the cable TV industry are pre- senting massive long-term growth potential (think NFLX's 4000% return since 2012). Industry Primer: How the cable industry is changing from a service-based business, to a content-based business.	8/20/18	PBS: 64.72% IEME: 49.63% XLC: 63.75% DIS: 69.15%	SPY: 54.14%
Momentum & Value PSCH (PowerShares S&P SmallCap Health Care Portfolio) SBIO (ALPS Medical Breakthroughs ETF) FXG (First Trust Con- sumer Staples Al- phaDex ETF)	In our first of a recurring series, each quarter we'll profile some of the best ETFs from a momentum and value stand- point. Most investors and prospects can be grouped into those two investing styles, and we want to provide consistent, value- add idea generation for each type of investor, so you're always armed with compelling ideas and stories for clients and prospects, regardless of their investment style.	9/4/18	PSCH: 30.75% SBIO: 33.25% FXG: 29.98%	SPY: 51.96%

Fund/Stock	<u>Strategy</u>	<u>Date</u>	<u>Total Return</u>	Benchmark Perfor- mance Since Issue Date
Commodities PDBC (Invesco Opti- mum Yield Diversi- fied Commodity Strategy No K-1) GNR (SPDR S&P Global Natural Re- sources ETF) RLY (SPDR SSGA Multi-Asset Real Return ETF)	Commodities have typically outperformed during late expansion and early recession phases of the economic cycle. Many economic indicators imply we are entering (or are already in) the late expansion phase of the eco- nomic cycle. As such, commodities have outperformed so far this year, and we expect that to continue.	9/18/18	PDBC: 6.34% GNR: 17.61% RLY: 14.28%	DBC: 7.31%
Short Duration Bond ETFs MEAR (IShares Short Maturity Municipal Bond ETF) LDUR (PIMCO En- hanced Low Dura- tion Active ETF) MINT (PIMCO En- hanced Short Ma- turity Active ETF)	The downtrend in bonds accelerated in September and October of 2018, and it was a reminder that advisors face challenges in the fixed income markets over the coming years. One of the best ways to protect investors in a bond bear market is by shortening duration of bond holdings, so we presented three short duration bond ETFs that have yields that are close to the 10 year Treasury, but that have much shorter average maturities.	10/16/18	MEAR: 3.73% LDUR: 9.25% MINT: 5.14%	BIL: 2.87%
<u>Bear Market Strate- gies</u> USMV (I-Shares Edge MSCI Minimum Vol- atility USA ETF) PTLC (Pacer Trendpi- lot US Large Cap ETF)	The October 2018 equity market decline sparked fears of an end to the multi-year bull market. So, we wanted to provide some suggestions on practical "bear market" strategies for advisors that wouldn't involve market tim- ing or deviating from keeping clients in the markets over the longer term.	10/30/18	USMV: 39.64% PTLC: 30.59%	SH: -45.36%
<u>Special Dividends</u> List of 19 stocks	Screened 17,070 stocks to arrive at 19 stocks that have consistently paid large special dividends. Investors can't see the true yields on these stocks because they're miss- ing from financial websites. Our elite list has yields rang- ing from 50% to 600% higher than the S&P 500's yield. What to do now: Buy (multiple ways to implement in issue).	11/6/18		
Momentum & Value 4th Quarter Edition WTMF (Wisdom Tree Managed Futures ETF) MLPA (Global X MLP ETF) DCP (DCP Midstream LP) SHLX (Shell Mid- stream Partners LP)	In our Q4 installment of our Momentum and Value series we focused on strategies for the volatile and difficult market. Our momentum strategies were focused on non- correlated ETFs to provide diversification. Our value strategy focused on the MLP space, which had compelling yields in an environment where the oil price should stabilize.	12/4/18	WTMF: 7.85% MLPA: -11.59% DCP: -11.41% SHLX: 1.40%	SPY: 62.22% AMLP: -13.76%

<u>Fund/Stock</u>	<u>Strategy</u>	<u>Date</u>	<u>Total Return</u>	<u>Benchmark Perfor-</u> <u>mance Since Issue</u> <u>Date</u>
<u>Growth into Value</u> <u>Rotation</u> RPV (Invesco S&P 500 Pure Value ETF) DVP (Deep Value ETF)	Recognizing the switch in outperformance from value to growth in 2014 was one of the easiest ways to help cli- ents outperform. Now, there are signs markets might be switching back, to an era where value outperforms growth. The ETFs in- cluded in this report serve as a "one stop shop" to add quality value exposure to client portfolios.	12/18/18	RPV: 28.20%	VTV: 34.49%
Contrarian Ideas to Start 2019 IEMG/EEMV (Emerging Market ETFs) ITB/VNQ (Homebuilders/Real Estate ETFs) DFE (WisdomTree Europe SmallCap Dividend Fund)	The start of a new year means new money needs to be put to work, so we wanted to provide some unique and interesting contrarian ideas that can outperform in 2019.	1/2/19	IEMG/EEMV: 49.17%/20.49% ITB/VNQ: 103.2%/32.70% DFE: 39.08%	SPY: 59.86%
<u>Identifying High</u> Quality Stocks COWZ (Pacer U.S. Cash Cows 100 ETF)	Free Cash Flow Yield (FCFY) and Return On Equity (ROE) are two factors that produce long term outperformance. We complied a list of nearly two dozen large cap stocks that have a FCFY over 8%, along with another list of the top 10% companies with highest Return on Equity. We think the stocks on these lists present opportunities to buy quality names on market dips. We also identified an ETF that screens based on FCFY, and it provides outperformance with lower drawdowns.	1/15/19	COWZ: 63.88%	SPY: 67.37%
Preferred Stock ETFs PGF (Invesco Finan- cial Preferred ETF) VRP (Invesco Varia- ble Rate Preferred ETF) PFXF (VanEck Vec- tors Preferred Secu- rities ex Financials ETF)	Preferred stocks have massively outperformed the S&P 500 during the October—December correction and barely lagged bonds. With yields of 5% and higher we think preferred stock ETFs present a unique long term oppor- tunity to generate income and reduce volatility in portfo- lios, while keeping upside exposure.	1/29/19	PGF: 14.53% VRP: 19.18% PFXF: 20.90%	PFF: 16.82%
<u>Utilities For Income</u> VPU (Vanguard Utili- ties ETF) NRG (NRG Energy) CNP (CenterPoint Energy)	We continued our focus on safety and income as we show why "boring" utilities can offer substantial outper- formance in a volatile market. Utilities outperformed during the Oct-Dec correction, and owning utilities hasn't meant giving up long term perfor- mance as XLU has the same five year total return as the S&P 500. If you think the markets will stay volatile, utilities are a good place for capital to weather the storm and keep upside exposure.	2/12/19	VPU: 26.91% NRG: -10.08% CNP: -13.31%	XLU: 29.72%

<u>Fund/Stock</u>	<u>Strategy</u>	<u>Date</u>	<u>Total Return</u>	Benchmark Perfor- mance Since Issue Date
<u>Cybersecurity:</u> <u>Threats & Opportu-</u> <u>nities</u> HACK (ETFMG Primce Cyber Securi- ty ETF) CIBR (First Trust NASDAQ Cybersecu- rity ETF) FTNT (Fortinet) CYBR (CyberArk)	Cyber security and privacy on-line are two clearly defined growth areas of tech, as tech adoption progresses to- wards consumer demanding security and convenience.	2/26/2019	HACK: 47.07% CIBR: 60.11% FTNT: 133.0% CYBR: 30.73%	QQQ: 96.87%
Cannabis Industry Investment. MJ (ETFMG Alterna- tive Harvest ETF) ACB (Aurora Canna- bis) CGC (Canopy Growth Corporation) APHA (Aphria)	Through March of 2019, the cannabis sector was the best performing sector in the market, as that performance reflected the growing adoption of medical cannabis, as well as the unrivaled growth potential. Investors and clients are asking about this industry, so we wanted to present a "Cannabis Primer" along with three different investment strategies to get responsible exposure to this market segment.	3/12/19	MJ: -36.42% ACB: -90.88% CGC: -44.78% APHA: 60.38%	SPY: 55.93%
<u>Socially Responsible</u> <u>Investing</u> ESGV (Vanguard ESG US Stock ETF)	Studies and AUM trends have shown that while clients still care about the bottom line (returns) there is growing popularity among investors to not only generate a solid return, but also for their investments to reflect their core beliefs and values. So, we've updated our research to focus on a few core ESG areas that have seen AUM explode over the past two years. These stylistic ETFs can not only outperform, but also help strengthen the client/advisor bond, via di- recting some investments to issues important to your client.	3/26/19	ESGV: 64.10%	SPY: 54.35%
Hedged Equity ETFs DMRL (DeltaShares S&P 500 Managed Risk ETF) CCOR (Cambria Core Equity ETF) JHEQX (JP Morgan Hedged Equity Fund Class)	Stocks have started 2019 with a bang, rising sharply in Q1. But, major macro risks remain present and there is undeniable proof the economy is late cycle. Hedged equity ETFs can help advisors and investors maintain long exposure while also providing protection from another 2018 style correction.	4/9/19	DMRL: 30.69% CCOR: 12.16% JHEQX: 31.93%	SPY: 50.95%

<u>Fund/Stock</u>	<u>Strategy</u>	<u>Date</u>	<u>Total Return</u>	Benchmark Perfor- mance Since Issue Date
ARK Invest Family of ETFs ARKW (ARK Next Generation Internet ETF) ARKG (ARK Genomic Revolution ETF) XITK (SPDR Fact Set Innovative Tech ETF)	We are re-introducing the ARK Family of ETFs. Alpha recommendation ARKK is up 26% YTD and it's outper- formed the S&P 500 since our recommendation. ARK ETFs offer "one-stop shopping" exposure to the dis- ruptive technologies of tomorrow—technologies that can not only produce outsized long-term returns, but that also are compelling stories for clients and prospects.	4/23/19	ARKW: 172.3% ARKG: 171.8% XITK: 96.82%	QQQ: 79.38%
<u>The Alpha Oppor-</u> <u>tunity in Healthcare</u> IHI (iShares Medical Device ETF) XBI/SBIO/ARKG (The Quality Bio-tech ETFs) IHF (iShares U.S. Healthcare Providers ETF)	The healthcare sector has badly lagged the S&P 500 thanks to political concerns (Medicare for all). But, future political risks aside, fundamentals for the healthcare industry are compelling. We covered this broadly in the Sevens Report two weeks ago, but in today's Alpha issue we wanted to do a "deep dive" into the space and provide a broader healthcare sector primer, as opportunities to invest in healthcare at the relative value to the market don't come along very often.	5/7/19	IHI: 59.67% XBI: 60.00% IHF: 62.61%	XLV: 43.59%
Minimum Volatility ETFs USMV (iShares Total Return MSCI USA Minimum Volatility ETF) SPLV (S&P 500 Low Volatility Index ETF) EEMV (iShares MSCI Minimum Volatility Emerging Markets ETF) EFAV (iShares Edge MSCI Minimum Vol- atility EAFE ETF)	Minimum volatility ETFs have proven effective alterna- tives for core market holdings over both the short and long term, and will help ensure investors don't give back YTD gains in the event of a correction while still main- taining upside exposure.	5/21/19	USMV: 25.76% SPLV: 18.38% EEMV: 18.25% EFAV: 10.37%	SPY: 51.45%
Ageing of America Primer WELL (Welltower Inc) OHI (Omega Healthcare Inves- tors) SCI (Service Corp International)	There is a coming massive demographic shift in the U.S. as within the next 20 years one in every five Americans will reach retirement age, and that aging of Americans will have profound impacts on different market sectors.	6/4/19	WELL: 2.92% OHI: 25.34% SCI: 24.97%	SPY: 54.70%

Sev	Sevens Report Alpha Fund & Stock Ideas				
<u>Fund/Stock</u>	<u>Strategy</u>	<u>Date</u>	<u>Total Return</u>	Benchmark Perfor- mance Since Issue Date	
Rate Cut Playbook We wanted to pro- vide both an asset class and stock mar- ket sector "playbook" so advi- sors will know what outperformed, and what underper- formed during the last two rate cut cycles. The important part of our research is that we let the num- bers, not our as- sumptions, do the talking and the re- sults were surpris- ing!	major S&P 500 sectors over the last two rate cut cycles. (Returns 12 months following the first cut, and Returns from the first cut to the last cut).	6/18/19			
How to Responsibly Allocate to Gold GLD (SPDR Gold Trust) SGOL (Aberdeen Standard Physical Gold ETF) GDX (VanEck Vectors Gold Miners ETF) KL (Kirkland Lake) FNV (Franco Nevada Corp)	Gold was one of the top performers in our "Rate Cut Playbook" and it recently just hit a six year high. So, in this issue, we wanted to focus on how advisors can responsibly allocate to gold, because again If this trend continues, gold will continue to outperform the S&P 500, and undoubtedly you will field questions from clients about owning gold. Beyond servicing clients, from an alpha standpoint, gold trends incredibly well, and if we are at the start of a mul- ti-year uptrend, the returns can be substantial (gold re- turned more than 800% from 2001-2011 and outper- formed stocks during the last two rate cutting cycles).	7/2/19	GLD: 25.82% SGOL: 26.41% GDX: 39.77% KL: -10.39% FNV: 67.73%		
Momentum Factor Investing MTUM (IShares Edge MSCI USA Momen- tum Factor ETF) SPMO (Invesco S&P 500 Momentum ETF) FDMO (Fidelity Mo- mentum Factor ETF)	Factor investing has proven to be an effective strategy for medium and long term investors. One of the strategic factors that consistently rises to the upper half of the performance matrix is "momentum" as a driver of out- sized returns. Momentum factor ETFs have provided positive excess returns in seven of the last 11 years.	7/16/19	MTUM 39.92% SPMO: 33.78% FDMO: 30.74%	SPY: 39.65%	

Fund/Stock	<u>Strategy</u>	<u>Date</u>	<u>Total Return</u>	Benchmark Perfor- mance Since Issue Date
<u>Profit from the Shar- ing Economy</u> MILN (The Global X Funds/Millennials Thematic ETF) GIGE (The SoFi Gig Economy ETF)	Inspiration for the issue came from this comment, which I believe is a profound statement on the next evolution of the economy. "Uber, the world's largest taxi company, owns no vehicles. Facebook, the world's most popular media owner, creates no content. Alibaba, the most valuable retailer, has no inventory. And Airbnb, the world's largest accommodation provider, owns no real estate. Something interesting is happening." Tim Goodwin The Batter Is For The Consumer Interface. Each of those companies are part of the new "sharing economy." In addition to profiling two ETFs, we also created our own "Watch List" of sharing economy companies that describes 1) What they do and 2) How they make money, so you have a clear view of the entire "Sharing Economy" uni- verse.	7/30/19	MILN: 60.44% GIGE: 85.90%	SPY: 39.18%
The Case for REITS VNQ (Vanguard Real Estate ETF) VNQI (Vanguard Global ex-U.S. Real Estate ETF) REZ (iShares Resi- dential Real Estate ETF) REM (Ishares Mort- gage Real Estate ETF)	Over the past month, only one sector SPDR had a positive return, and it was Real Estate (XLRE) as it rose 1.75%. And, that underscores what has been a great year for the sector, as XLRE has gained more than 22% YTD and only trails tech (XLK) on a YTD performance basis. This strong performance shouldn't come as a surprise. The current environment is very positive for REITs, given we're likely looking at 1) More Fed rate cuts and 2) A po- tentially slowing economy. More directly, with greater than 3% yields, positive corre- lation to rising inflation, and a very solid historical track record through growth slowdowns (with one glaring ex- ception), REITs remain an attractive destination for capital in the current environment.	8/16/19	VNQ: 8.75% VNQI: 0.87% REZ: 1.62% REM: -11.20%	SPY: 44.90%
Seizing Opportunity in the Defense Indus- try ITA (IShares U.S. Aerospace & De- fense ETF) PPA (Invesco Aero- space & Defense ETF) UFO (The Procure Space ETF)	The defense sector has been one of the best performing market sectors for over a decade. Consider Over the past 10 years the de- fense stock sector has posted an 18.57% annualized return and a 446% cumulative return That compares to a 12.96% annualized return for the S&P 500 and a cumulative return of 238%. That's significant outperformance that should impress any client. But, right now, we think there's even more opportunity in this sector due to the presence of a potentially major growth cata- lyst—the space industry.	8/27/19	ITA: -0.82% PPA: 14.64% UFO: 22.41%	SPY: 45.90%

<u>Fund/Stock</u>	<u>Strategy</u>	<u>Date</u>	<u>Total Return</u>	Benchmark Perfor- mance Since Issue Date
Japanization Play- book PTCIX (PIMCO Long Term Credit Bond Fund) VYM (Vanguard High Dividend Yield ETF) PDI (PIMCO Dynamic Income Fund)	Given the slowing of the global economy, we are now at a fork in the road, where global economic stimulus will ei- ther work, like it did in 2016 and spur a big rally, or it will not, like what happened in Japan in the 1990s. We spent an entire <i>Alpha</i> issue detailing a what will out- perform and underperform in that scenario, so that if it happens, we know what to do.	9/10/19	PTCIX: 9.51% VYM: 25.17% PDI: 5.68%	SPY: 44.81%
Reflation Playbook Reflation Strategy 1: A better tech ETF. Reflation Strategy 2: Momentum Factor. Reflation Strategy 3: The Consumer. Reflation Strategy 4: Emerging Markets. Reflation Strategy 5: Floating Rate Funds.	This issue is the final piece of our four-part series on the longer-term outcome for this market: Japanization or Reflation? Reflation issue goes deeper into the sectors and assets that will outperform if we get another successfully engi- neered economic reflation – driven in part by a weaker dollar – like we did in 2016-2018.	9/24/19	Various ETFs listed in the Issue	
Investing in Green Energy TAN (Invesco Solar ETF) FAN (First Trust Global Wind Energy ETF) ICLN (IShares Global Clean Energy ETF) PBW (Invesco Wil- derhill Clean Energy ETF)	Advisors today need to know funds and ETFs that can help clients invest for a greener future, as doing so will align client investments with their interests and build more trust between the advisor and client. In this <i>Alpha</i> issue, we cover some of the best ETFs for direct alternative energy exposure, and the results may surprise you <u>as some of the best alternative energy ETFs</u> <u>share a lot of characteristics with tech ETFs and multi- national industrial ETFs.</u>	10/8/19	TAN: 180.70% FAN: 72.92% ICLN: 112.90% PBW: 206.30%	SPY: 48.92%
Investing in the Wa- ter Industry PHO (Invesco Water Resources ETF) FIW (First Trust Wa- ter ETF) TBLU (Tortoise Glob- al Water ESG Fund)	We are continuing the theme from the last issue of 1) Making money (generating alpha) and 2) Doing good (appealing to clients focused on the environment), and we're doing it by taking a deep dive into the water indus- try. The water industry remains a quasi-niche, but it shouldn't, as water industry investment can: Generate alpha as major water industry ETFs have outper- formed the S&P 500 over the past several years and It can strengthen client relationships as water investment is closely tied to ESG investing, and water demand is a concept that clients can easily relate to.	10/22/19	PHO: 43.77% FIW: 46.07%	SPY: 43.77%

<u>Fund/Stock</u>	<u>Strategy</u>	<u>Date</u>	<u>Total Return</u>	Benchmark Perfor- mance Since Issue Date
Outperforming in ADeclining Dollar EnvironmentVGT (Vanguard Information TechnologyETF)IHI (IShares U.S.Medical Devices ETF)EMLC (VanEck Vectors J.P. Morgan EMLocal Currency BondETF)PDBC (Invesco Optimum Yield Diversified CommodityStrategy No K-1 ETF)	 If there's going to be a global reflation, then it will likely come with a weaker U.S. Dollar. From early 2017 through early 2018 the dollar declined from over 100 to below 90 (so more than 10%) and that had a significant impact on stocks: The 2017 decline in the dollar resulted in a 31% gain for the S&P 500 from December 2016 through January 2018. But, the dollar decline also created opportunities for specific sectors and assets classes to handily outperform the S&P 500, and we want to identify those opportunities in three strategies: Targeted sector exposure via a focus on U.S. Exporters International ETF Exposure Commodities Allocations. 	11/5/19	Various ETFs Listed in the Issue	
Closed End Funds ETG (EV Tax Adv. Global Dividend Inc) HTD (JH Tax- Advantaged Divi- dend Inc) PDI (PIMCO Dynamic Income) NZF (Nuveen Munici- pal Credit Income) FFC (Flaherty & Crumrine Preferred & Income Sec.) RQI (Cohen & Steers Quality Income)	Closed End Funds (CEFs) are under-utilized compared to ETFs (we explain why in the issue) but CEFs have ad- vantages over ETFs both on a yield and tactical basis – and we think that CEFs can be an effective tool, when integrat- ed into a broader portfolio strategy, that can boost yield and create opportunities to generate alpha.	12/3/19	ETG: 30.26% HTD: 1.04% PDI: 0.39% NZF: 9.80% FFC: 19.50% RQI: 16.45%	SPY: 38.90%
<u>Cash Management</u> FPNIX (FPA New Income Fund) MINT (PIMCO En- hanced Maturity Active ETF) BBBIX (BBH Limited Duration I)	In this issue, we identify three funds that provide market- beating returns on cash with very low duration and good liquidity, and we rank them depending on preference: More aggressive (and higher yield), Conservative, and "In Between."	12/17/19	BBBIX: 3.88%	BIL: 0.44%

<u>Fund/Stock</u>	<u>Strategy</u>	<u>Date</u>	<u>Total Return</u>	Benchmark Perfor- mance Since Issue Date	
ContrarianIdeas2020MJ (ETFMG Alterna- tive Harvest ETF)XOP (SPDR S&P Oil & Gas Exploration and Production ETF)LQDH (iShares Inter- est Rate Hedged Corporate Bond ETF)	 Contrarian Idea: Cannabis Sector. Cannabis stocks got crushed in 2019, but underlying demand for medical cannabis, along with public acceptance of the idea, continued to grow. Contrarian Idea: Energy. The energy sector lagged in 2019, but if there is a rebound in growth, combined with a protracted dollar decline, energy could handily outperform in 2020. Contrarian Idea: Rising Rates. Bonds surged in 2019 and the broad consensus is for perma-low rates. But the Fed is now targeting higher inflation, and if growth rebounds, rates could easily move higher. 	12/31/19	MJ: 30.14% XOP: -10.37% LQDH: 2.70%	SPY: 32.95%	
International Expo- sure IQLT - iShares Edge MSCI International Quality Factor ETF. VIGI - Vanguard In- ternational Dividend Appreciation ETF GSIE - Goldman Sachs ActiveBeta International Equity ETF	We all know that proper diversification is essential to both risk management and long-term outperformance, and while the outlook for the U.S. markets remains strong, proper diversification must be maintained for investors with long-term time horizons. So, we've done a deep dive into the very overpopulated world of international ETFs and selected the few ETFs that we believe offer a superior combination of 1) Exposure to quality international companies, 2) Focus on developed economies (so this isn't about emerging markets) and 3) Are trading at an attractive valuation.	1/14/2020	IQLT: 19.81% VIGI: 18.47% GSIE: 15.70%	ACWX: 17.08%	
Opportunities in Small Caps IJR: iShares Core S&P Small-Cap ETF VBK: Vanguard Small-Cap Growth ETF XSLV: Invesco S&P SmallCap Low Vola- tility ETF	The stock market has become extremely "top-heavy" with a few mega-cap tech stocks like AAPL, AMZN, MSFT, GOOGL largely driving market performance and being the difference maker in annual performance. While that's been a good thing for the last several years for many investors, the reality is that now they are also not as diversified as they should be on a market-cap basis. Proper diversification across multiple criteria (including market cap) is essential to long term outperformance and portfolio optimization, so it's always something we need to be focused on. But, to get a bit more tactical, after years of underperformance, there's a credible macro set up where small-caps can outperform in 2020.	1/28/2020	IJR: 37.08% VBK: 40.74% XSLV: -4.21%	IWM: 39.61%	
Finding Actionable Opportunities in the Biotech Sector IBB (iShares Biotech- nology ETF) SBIO (ALPS Medical Breakthroughs ETF) XBI (SPDR S&P Bio- tech ETF)	 What outperforms during a global health emergency like the Wuhan virus? Historically, the biotech sector does, which rose 40% compared to 25% for the SPY following SARS in the early 2000s. But, investing in biotech is tough for an advisor. So, our goal for this Alpha issue was clear: Find the best biotech ETFs that today's advisors can actually allocate to. 	2/11/2020	IBB: 26.67% SBIO: 16.52% XBI: 40.27%	SPY: 24.85%	

Fund/Stock	<u>Strategy</u>	<u>Date</u>	<u>Total Return</u>	Benchmark Perfor- mance Since Issue Date
Hedged Equity ETFs DMRL: Del- taShares S&P 500 Managed Risk ETF. CCOR: Cambria Core Equity ETF. JHEQX: JPMorgan Hedged Equity Fund Class I.	We want to highlight hedged ETF strategies that can help advisors protect gains if we are at the start of a 2018 style correction, or worse, our first bear mar- ket in over a decade, while at the same time main- taining long exposure if/when the correction ends. Hedged ETFs outperformed the S&P 500 in 2018, and if this current correction turns into a lengthy pullback, hedged ETFs will help preserve client gains.	3/10/2020	DMRL: 24.20% CCOR: 4.31% JHEQX: 26.66%	SPY: 45.06%
Sector Opportunities from the Corona- virus Decline Tech Sector (Three ETFs) Financials (Three ETFs) Energy (Three ETFs)	This will be the first part of a two-part series that addresses potential longer-term opportunities from this crisis. For today's issue, we selected three sectors: Tech , Financials and Energy , and we provided three ETF options in each sector depending on whether you are looking for broad-based exposure (and diversi- fication) or want a more targeted strategy (higher risk/higher return).	3/24/2020	Multiple ETFs selected for each sector depending on risk toler- ance.	
Longer Term Indus- try Opportunities from the Corona- virus Health & Wellness (Three ETFs) Mobility As A Service (IBUY: Amplify Online Retail ETF) Cord Cutting (JHCS: John Hancock Mul- tifactor Media and Communications ETF). Stay At Home (XITK: SPDR FactSet Innovative Technology ETF)	In this issue, we build on the theme of a return to optimism by identifying specific stocks, ETFs, and industries likely to experience long-term tailwinds from this historic coronavirus pandemic black swan. This trend will shift the spending and habits of mil- lions of Americans over the course of the next dec- ade.	4/7/2020	PTH: 84.26% IBUY: 191.90% JHCS: 69.00% XITK: 116.60%	SPY: 57.79%
ThreeIndustriesThatWillBenefitfromChangesinCorporateBehaviorCloudComputing(SKYY:FirstTrustCloudComputing(SKYY:FirstTrustCloudComputingE-Commerce(SHOP:Shopify&GoDaddy)OnlinePaymentProcessing(IPAY:ETFMGPrimeMobilePaymentsETF)	longer term from changes in consumer behavior from the coronavirus experience. Now, Part Three will go even deeper and rely on	4/21/2020	SKYY: 70.17% SHOP: 93.52% GDDY: 33.47% IPAY: 84.13%	SPY: 53.27%

Copyright 2021, Kinsale Trading LLC. All Rights Reserved. www.sevensreport.com

Fund/Stock	<u>Strategy</u>	<u>Date</u>	<u>Total Return</u>	Benchmark Perfor- mance Since Issue Date
Three Strategies for a "U" Shaped Recov- ery Preferreds: PGF (Invesco Financial Preferred ETF)	Markets are pricing in a pretty high chance of a "V- shaped" economic recovery, but we think it's prudent to have a playbook for a less optimistic, "U-shaped" econom- ic recovery that has the U.S. economy mired in slow growth for some time.	5/5/2020	PGF: 5.69% DG: 23.90%	
Dollar Stores/Fast Food: DG: (Dollar General), DLTR: (Dollar Tree), MCD: McDonalds Consumer Staples: RHS (Invesco S&P 500 Equal Weight Consumer Staples ETF).	stocks that are likely to thrive if the economic recovery is more restrained, i.e. U-shaped. The following research achieves that goal by identifying areas that have proven		DLTR: 52.02% MCD: 31.89% RHS: 24.04%	SPY: 46.26%
Finding the Sweet Spot of Yield, Dura- tion and Quality in Today's Bond Mar- ket JPST (J.P. Morgan Ultra-Short Income ETF) FTSD (Franklin Liber- ty Short Duration U.S. Government ETF) IGSB (iShares Short- Term Corporate Bond ETF)	Global bond yields have collapsed since the coronavirus crisis began in earnest in mid-February, and that leaves advisors with a difficult situation of where to find ade- quate yield without taking on too much duration risk. Case in point, the 10-year yield is yielding about 0.70%. A .70% annual coupon for locking up money for 10 years! Absolute yield levels are obviously historically low, but we've still got to do the best we can in this environment, and that means finding the best yield possible while lim- iting duration risk and credit quality risk.	5/19/2020	JPST: 0.61% FTSD: -0.23% IGSB: 1.58%	SHY: -0.46%
Finding Sustainable Dividends In An Un- certain Environment NOBL (ProShares S&P 500 Dividend Aristocrats ETF), DGRO (iShares Core Dividend Growth ETF). TDIV (First Trust NASDAQ Technology Dividend ETF).	This issue is all about finding sustainable dividends that income investors can count on in all market conditions, because the simple reality is that most bond yields just aren't high enough to generate the required income for clients. That means identifying companies that have sound bal- ance sheets, track records of methodical dividend growth, and business models that are likely to survive even the worst pandemic scenarios.	6/2/2020	NOBL: 34.20% DGRO: 31.86% TDIV: 35.96%	SPY: 35.85%

<u>Fund/Stock</u>	<u>Strategy</u>	<u>Date</u>	<u>Total Return</u>	Benchmark Perfor- mance Since Issue Date
Three Strategies to Gain Exposure to 5G Strategy 1: The Chip- makers. QCOM (Qualcomm), MRVL (Marvel Technolo- gies). Strategy 2: Radio Frequency Providers. QRVO (Qorvo). Strategy 3: The 5G ETF. FIVG (Defiance Next Gen Connectivi- ty ETF).	The focus of today's issue came from a subscriber re- quest: 5G . 5G is one of the biggest secular growth trends in the mar- ket, and by that, I mean trends that will continue in a posi- tive direction regardless of what happens in the economy in the near term. Additionally, 5G is one of the most popular investing top- ics among regular investors, so we thought now would be a good time to do a "deep dive" in 5G and detail:	6/30/2020	QCOM: 52.38% MRVL: 26.90% QRVO: 66.25% FIVG: 32.61%	SPY: 37.27%
<u>Finding Value in</u> <u>European Equities</u> VGK (Vanguard Eu- rope ETF). FEZ (SPDR Euro STOXX 50 ETF)	Coronavirus has finally <u>caused the Europeans to aggres-</u> <u>sively stimulate the economies, and as long as that contin-</u> <u>ues, that should provide a needed spark to help European</u> <u>equities outperform.</u> Because of that positive change, we think European ETFs offer more attractive risk/reward than U.S. sectors that are considered "values," specifically financials, energy, and industrials. That's especially true given U.S. value styles have underperformed growth by as much as 66% over the past five years! We think a better choice is to look to Europe to fulfill the value component of a portfolio.	7/14/2020	VGK: 29.90% FEZ: 28.18%	VTV: 37.40%
Actionable Strate- gies to Own COVID 19 Vaccine Produc- ers PPH: The VanEck Pharmaceutical ETF. GERM: The ETFMG Treatments Testing and Advancements ETF.	In today's Alpha issue, we are going to go in-depth on actionable investment strategies to gain exposure to the companies that are leading the COVID-19 vaccine race. Specifically, in today's issue we take the broad research we covered in Thursday's webinar, enhance it, <u>and get</u> <u>much more tactical (looking at investment strategies to</u> <u>get exposure to vaccine players).</u> Specifically, we cover two actionable strategies that we think are appropriate for advisors and their clients: Strategy 1: Owning the Pharma Companies Leading the Vaccine Race. Strategy 2: Diversified Exposure via ETFs.	7/28/2020	PPH: 12.66% GERM: 19.16%	SPY: 31.82%

<u>Fund/Stock</u>	Strategy	<u>Date</u>	<u>Total Return</u>	Benchmark Perfor- mance Since Issue Date
WhatOutperformsinaDecliningDollarEnviron-mentFallingDollarStrategy1:InternationalStocks.XSOE(WisdomTreeEmergingMarketsex-State-OwnedEnterpris-esFund).FallingDollarStrategyCurrencies.FXE.(CurrencySharesEuroTrust).FallingDollarStrategySoldMiners.GDX(VanEckVectorsGoldMinersETF).	We want to make sure you have a comprehensive "falling dollar" playbook for both general and tactical asset allocations, because the fundamentals for a sus- tained period of dollar weakness are as strong as they've been in years (surging U.S. debt/deficits and	8/11/2020	XSOE: 25.53% FXE: 2.01% GDX: -8.08%	SPY: 27.21%
Ideas for When There's a <u>COVID Vaccine Annouce-</u> ment JETS (U.S. Global JETS ETF) PEJ (Invesco Dynamic Lei- sure and Entertainment ETF) KBE (SPDR S&P Bank ETF) REZ (iShares Residential REITS ETF)	 tive announcement on a COVID-19 vaccine. But, in today's Alpha issue, we follow up on that research and go much more in-depth to identify specific ETFs and stocks that: Are <u>outsized beneficiaries of a "return to normal"</u> that likely will follow a successful vaccine 	8/25/2020	JETS: 48.92% PEJ: 40.19% KBE: 70.43% REZ: 30.17%	SPY: 23.05%
Opportunities in the Elec- tric Vehicle Battery Indus- try ALB (Albemarle) SQM (Sociedad Quimica y Minera De Chile S.A. ADR) LIT (Global X Lithium & Battery Tech ETF)	So, given this event, the anticipated media coverage of it, and the recent focus on TSLA, Nikola (the EV truck company), and other EV companies, <u>we wanted</u> to revisit the EV space and specifically the battery market, because it is undeniable the growth potential here is still very, very substantial. We explored the EV market three years ago when we first launched Alpha but much has changed in the in- dustry since then, and with Battery Day looming, we wanted to revisit the industry, again with a specific focus on battery technology and the companies and ETFs associated with battery advancement – <u>because</u> <u>battery capacity remains the key to the growth of the EV market.</u>	9/9/2020	ALB: 1.82% SQM: 7.91% LIT: 10.21%	SPY: 0.43%

Fund/Stock	Strategy	<u>Date</u>	<u>Total Return</u>	Benchmark Perfor- mance Since Issue Date
<u>Election Preview</u> Trump Wins Biden Wins No Clear Winner (Multiple ETFs Listed)	We had long planned to release our Alpha Election Preview issue this week, as we knew that with the first debate a week away, investors focus would turn to- wards politics and we wanted to ensure you had a post-election roadmap, along with specific ETF ideas, for any election-related discussions with clients. But, that interest in the election will now be turbo-			
	charged with the surprise passing of Supreme Court Justice Ruth Bader Ginsberg. So, with six weeks to go until the election, we wanted to explore the three possible scenarios (Trump wins/ Biden wins/No one wins right away) and provide a tactical roadmap and identify ETFs that should outper- form in each scenario.	9/22/2020	N/A	N/A
Finding Sustainable Growth in the Wellness Sector PTON (Peloton) LULU (Lululemon) BRBR (BellRing Brands) BFIT (Global X Health & Wellness Thematic ETF) MILN (Global X Milleni- als Thematic ETF)	Today's issue explores one of the sectors that we think will benefit from long-term changes in behavior from the pandemic: The wellness sector. Hopefully (and the data and history back this up) we are now closer to the end of the COVID-19 pandemic than we are the beginning, and once the pandemic ends, we believe life will return mostly to a pre- coronavirus normal. And we think that return to nor- mal will disappoint very optimistic projections on some of the sectors that have outperformed due to COVID, like telemedicine, videoconferencing, wide- spread delivery, etc. But one sector we think can continue to see growth long after the world return to normal is the wellness sector, because this sector was experiencing substan- tial growth before the pandemic hit. And, the pan- demic has just turbocharged that growth.	10/6/2020	PTON: -14.24% LULU: 1.69% BRBR: 24.70% BFIT: 23.02% MILN: 32.01%	SPY: 25.91%
SPACS PSTH (Pershing Square Tontine Holdings) CCIV (Churchill Capital IV) SPAQ (Spartain Energy Acquisition Corp) SPAK (Defiance NextGen SPAC ETF)	This issue was partially driven by client demand, as we've started to field an increasing number of ques- tions about SPACs from friends and colleagues (who are all clients of advisors), and given that, we believe that soon you may be asked by your clients about how to invest in a SPACs.	11/3/2020	N/A	N/A

Fund/Stock	Strategy	<u>Date</u>	<u>Total Return</u>	Benchmark Perfor- mance Since Issue Date
Cyclical Rotation to Val- ue RSP (Invesco S&P 500 Equal Weight ETF) VTV (Vanguard Value ETF) RPV (Invesco S&P 500 Pure Value ETF)	We scoured the universe of value ETFs and mutual funds to identify those that we think are "best of breed" and represent a cost-effective, alpha gener- ating solution for any advisors who wants to rotate to value after the election. And, we were surprised by our findings – namely that higher fee, actively man- aged ETFs and mutual funds lagged the more tradi- tional, passive value ETFs – <u>and that keeping it simple</u> <u>in the value space yielded the best returns over the</u> <u>past several years.</u>	11/3/2020	RSP: 33.12% VTV: 29.37% RPV: 48.78%	SPY: 24.54%
<u>Four Post Election Tacti- cal Strategies</u> Idea #1: Electric Vehi- cles & Clean Energy (LIT/ ICLN/ESGV) Idea #2: Industrials & Infrastructure Spending (VIS/PAVE) Idea #3: Healthcare & Marijuana (VHT/MJ) Idea #4: Emerging Mar- kets & China (XSOE)	What Specific Sectors and ETFs Can Outperform in a Biden Presidency/Divided U.S. Government? That question was the inspiration for today's Alpha issue, because while election results have not been certified yet (that will start to happen in states later this week) the likelihood is that we will have a Biden Presidency and divided government in 2021 (with Re- publicans holding a small majority in the Senate). Reflecting that fact, I've been asked multiple times over the past week what would outperform in this political environment, so I imagine this topic has been coming up in client conversations – and I want to make sure that you have the strategies and talking points you need to turn those conversations into opportunities to strengthen relationships.	11/17/2020	Eight Differ- ent ETFs Listed.	
Bitcoin GBTC (Greyscale Bitcoin Trust) BLOK (Amplify Transfor- mational Data Sharing ETF) ARKW (ARK Next Gener- ation ETF)	 This Alpha issue is focused on a suddenly popular topic: Bitcoin. Our goal with this issue isn't to sway you one way or the other to invest in Bitcoin. Instead, we want to help you guide responsible conversations about: 1. What it is and 2. Who it's for, and 3. How you can potentially own it within a conventional portfolio. Put more frankly, many of us "know" about bitcoin – but are we prepared to really discuss the inner workings of the cryptocurrency and thoroughly list and explain the responsible ways clients can gain exposure to it? The point of this Alpha issue is to make sure we are all ready to do just that, so you can turn any bitcoin conversation into an opportunity to strengthen client relationships and grow your business. 		GBTC: 101.9% BLOK: 73.74% ARKW: 7.89%	SPY: 14.35%

<u>Fund/Stock</u>	Strategy	Date	<u>Total Return</u>	Benchmark Perfor- mance Since Issue Date
Four Strategies That Outperformed in 2020 and Can Do It Again in 2021 Long Term Pandemic Tech Opportunities (IBUY/XITK) New Wave of Online Payments/E-Commerce (IPAY) 5G Revolution (FIVG) EV Batteries (LIT)	2020 has created fantastic growth in certain sectors and industries, and stocks and ETFs linked to them have produced huge YTD returns. But, while looking back on what worked is helpful, especially at year- end, we wanted to identify those sectors that not only have outperformed, <u>but that can continue to outper- form in 2021.</u> So, in this Alpha issue, we highlight four Alpha strate- gies that have massively outperformed, but that we believe have long-term staying power and can con- tinue to outperform in 2021 and beyond.	12/15/2020	IBUY: 12.53% XITK: 2.84% IPAY: 10.91% FIVG: 8.28% LIT: 11.77%	SPY: 13.19%
<u>Two Playbooks for 2021</u>	As our focus now turns from 2020 and towards 2021, I believe we <u>always</u> must be prepared for two out- comes – the expected, and the unexpected. So, in this Alpha issue, we wanted to provide two ETF playbooks: The expected "Return to Normal" trade, and the Contrarian Scenario. <u>Playbook 1. What's Expected: The "Return To Nor-</u> <u>mal" Trade.</u> The perfect storm being high economic confidence, vaccines rolling out to vulnerable groups, low-interest rates, and further government stimulus in the first quarter. That paints the perfect picture for capitalizing on beaten-down areas of the economy that are ripe for further expansion. <u>Playbook 2: The Unexpected: A Contrarian Scenario.</u> A scenario where things just don't work as planned. Perhaps inflation exceeds all norms, Treasury yields shoot up unexpectedly, geopolitical disruption inter- cedes, or the economic recovery just simply falls short of expectations.	12/29/2020	Multiple ETFs across both strategies	
Energy Transmission (The Picks and Shovels of the EV Gold Rush) First Trust NASDAQ Clean Edge Smart Grind Infrastructure Index Fund (GRID) NextEra Energy (NEE) EV Charging Basket: Tesla (TSLA), ABB Ltd (ABB), Eaton Corp (ETN), Blink Charging (BLNK)	Energy (and the transmission of energy) are the pro- verbial "picks and shovels" of this modern-day EV gold rush. Electricity demand is likely going to skyrocket for households that will be transitioning to electric and hybrid vehicles in the next decade. More advanced battery systems constantly needing to be plugged in and recharged are going to tax the current electric utility network capacity while growth in EV sales will also propel a nationwide surge in charging stations, similar to the rollout of gas stations in the early 20th century.	1/12/2021	GRID: 0.90% NEE: -2.30%	SPY: 10.52%

Copyright 2021, Kinsale Trading LLC. All Rights Reserved. www.sevensreport.com

<u>Fund/Stock</u>	<u>Strategy</u>	<u>Date</u>	<u>Total Return</u>	Benchmark Perfor- mance Since Issue Date
How the "Old Economy" Can Help Us Outperform Invescro Dow Jones In- dustrial Average Divi- dend ETF (DJD) First Trust Morningstar Dividend Leaders Index Fund (FDL) Invesco S&P 500 Pure Value ETF (RPV)	Looking for value in "Old Economy" stocks is a strate- gy that prioritizes stocks that are still well off their all- time highs, have proven and sustainable business models, and many of which pay hefty dividends. Additionally, these industries are as familiar and com- fortable as a warm blanket to your mature, high net worth client base and these investment ideas are per- fect for the tech skeptics that prioritize value charac- teristics, low leverage, and high dividends.	1/26/2021	DJD: 11.84% FDL: 13.34% RPV: 18.35%	SPY: 9.09%
Market Myth Busting	 Investment Myth 1: Investing and Politics Go Hand in Hand. Investment Myth 2: Modern Monetary Theory Is A Reason to Get Out Now. Investment Myth 3: Getting Out Because the Market is in a Bubble. Investment Myth 4: Rising Rates Are Going to Wreck My Portfolio. Investment Myth 5: The Falling U.S. Dollar Is Eroding My Purchasing Power. 	2/9/2021		
Inflation Playbook Core Inflation Plays (SGOL/PDBC/GNR/RLY) U.S. Sector Opportuni- ties (RTM/RGI) Income Opportunities (BKLN/JAAA/STIP)	Today's issue is focused on inflation because suddenly accelerating inflation could be a game-changer for many investors and advisors, and we want to arm you with the best-in-class tools to combat inflationary effects in your portfolios. Point being, higher inflation is almost certainly coming in the future, and I wanted to take this Alpha issue to provide a clear, decisive "Inflation Playbook" that we can keep and reference for when statistical inflation starts to accelerate.	2/23/2021	PDBC: 1.53% GNR: 1.41% RTM: 2.54% JAAA: 0.03%	SPY: -0.50%
ARK Invest ETFs ARKK (ARK Innovation ETF) ARKG (ARK Genomic Revolution ETF) ARKW (ARK Next Gener- ation Internet) ARKF (ARK Fintech Inno- vation ETF) ARKQ (ARK Autonomous Technology & Robotics ETF).	I wanted this Alpha issue to provide an updated "deep dive' into the ARK Invest ETF offerings, because even considering their huge returns over the past few years, I still believe now what I believed when we first recommended them: That these ETFs are "one-stop shopping" for inves- tors get targeted exposure to the leading edge of the technology growth curve, and that investors should have exposure to the technologies in which ARK ETFs invest because the long term return potential is ex- treme.	3/9/2021	ARKK: 2.47% ARKG: 5.01% ARKW: 2.13% ARKF: 2.91% ARKQ: 2.98%	QQQ: 2.44%

<u>Fund/Stock</u>	<u>Strategy</u>	Date	<u>Total Return</u>	Benchmark Perfor- mance Since Issue Date
What Should I Buy on This Tech Decline?Invesco S&P 500 Equal Weight Technology ETF (RYT).VanEck Vectors Semi- conductor ETF (SMH).First Trust NASDAQ Technology Dividend Index Fund (TDIV).	proven tech companies that aren't trading at sky-	3/23/2021	RYT: 5.55% SMH: 8.79% TDIV: 4.16%	SPY: 2.84%
Sector Winners and Los- ers from the Democratic Policy Agenda Global X Millennials The- matic ETF (MILN) Vanguard Tax-Exempt Bond ETF (VTEB) Global X U.S. Infrastruc- ture Development ETF (PAVE) First Trust NASDAQ Clean Edge Green Energy Index Fund (QCLN)	Throughout most of the first quarter, markets em- braced Democrat control of the government because it meant massive stimulus, and that expectation has been met. However, now the focus is turning to less growth-friendly policies, including potentially higher taxes and increased regulation. While these policies will impact the markets broadly, they'll also impact specific sectors even more than the broad markets. So, we want to arm you with the tools for identifying and deploying to areas of the market that should ex- perience positive effects during this political environ- ment, and know which sectors stand to get hurt given potential policies from Washington.	4/6/2021	MILN: 1.08% VTEB: 0.77% PAVE: 0.67% QCLN: -6.88%	SPY: 2.08%
Four Small Cap ETFs for the Economic Recovery Invesco S&P Small Cap Consumer Discretionary ETF (PSCD) First Trust Consumer Staples AlphaDex Fund (FXG) Invesco S&P SmallCap 600 Revenue ETF (RWJ) iShares Morningstar Small-Cap Value ETF (ISCV)	government programs (PPP and others) to recapital- ize healthily over the past year and those that have survived to this point are now in an extremely favor-	4/20/2021	PSCD: 6.43% FXG: -0.23% RWJ: 6.18% ISCV: 5.29%	IWM: 3.44%