

Alpha Webinar #55 – Understanding What the Repo Stress Means for Markets with Todd Larson of First Trust Advisors, L.P Thursday Ocober 3rd, 2019 Presenter: Tom Essaye

Disclaimer

The information contained in the Sevens Report or this Presentation is not necessarily complete and its accuracy is not guaranteed. Neither the information contained in this presentation or any opinion expressed in it constitutes a solicitation for the purchase of any future or security referred to in the presentation.

This presentation is strictly an informational publication and does not provide individual, customized investment or trading advice to its subscribers or listeners.

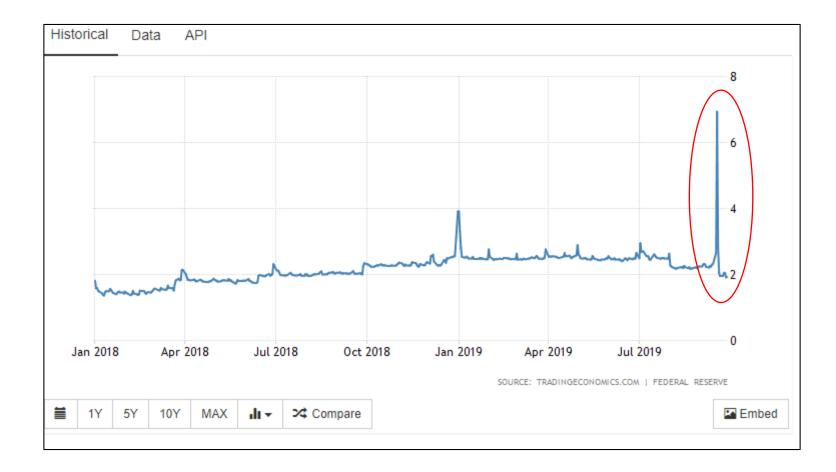
LISTENERS SHOULD VERIFY ALL CLAIMS AND COMPLETE THEIR OWN RESEARCH AND CONSULT A REGISTERED FINANCIAL PROFESSIONAL BEFORE INVESTING IN ANY INVESTMENTS MENTIONED IN THE PUBLICATION. INVESTING IN SECURITIES, OPTIONS AND FUTURES IS SPECULATIVE AND CARRIES A HIGH DEGREE OF RISK, AND SUBSCRIBERS MAY LOSE MONEY TRADING AND INVESTING IN SUCH INVESTMENTS.

Goals for Today's Webinar

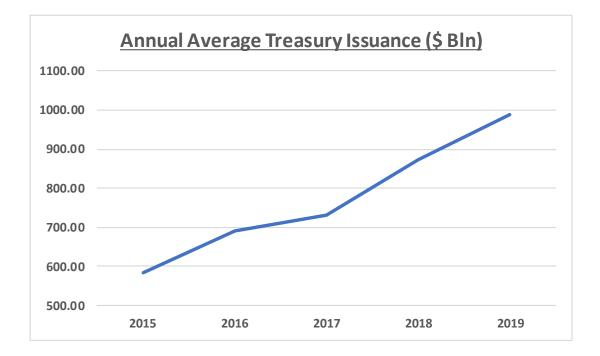
- Understanding the Repo Market
- What happened
- Why It's Happening
- How the Fed is addressing it and
- Are comparisons to the liquidity issues of 2008 appropriate?

• What is the Repo Market Exactly?

What Happened in the Repo Market?

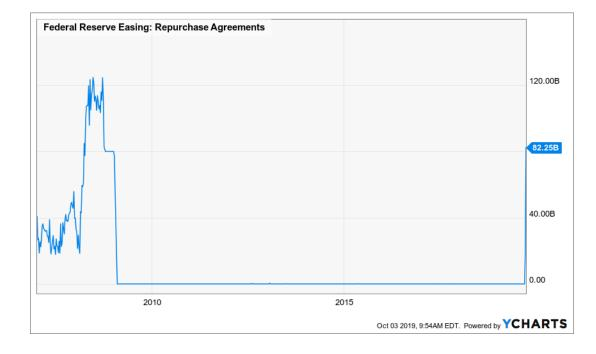


Why It's Happening



- Federal Deficit
 - 2018: 778,996,000,000
 - 2019: 1,067,156,000,000

How The Fed is Addressing It



Operation Schedule and Parameters

PERATION PERATION COUNTIERPERATIONN PATESETTLEMENT NATURIYMINIMUM NID RAFEPROPOSTION CIMITOgerBATION CIMITOvernight10/3/20191.01/20191.01/20191.80 %10 billion57 billionOvernight10/1/20191.01/20191.01/20191.80 %10 billion57 billionOvernight10/1/20191.01/20191.01/20191.80 %10 billion57 billionOvernight10/1/20191.01/20191.01/20191.80 %10 billion57 billionOvernight9/30/20191.51 % 3009/30/201910/1/20191.80 %51 billion50 billionOvernight9/27/20191.01/20191.01/20191.80 %51 billion50 billionOvernight9/27/20191.01/20191.80 %10 billion50 billionOvernight9/27/20191.01/20191.80 %10 billion50 billionOvernight9/26/20191.01/20191.80 %10 billion50 billionOvernight9/26/20191.01/20191.80 %10 billion50 billionOvernight9/26/20191.01/20191.80 %10 billion50 billionOvernight9/26/20191.21/20191.80 %10 billion50 billionOvernight9/26/20191.21/20191.80 %1.80 %10 billion50 billionOvernight9/26/20191.01/20191.80 %1.80 %1.80 %10 billion50 billionOvernight9/26/20199							
a.m. Overnight 10/2/2019 8:15 - 8:30 10/2/2019 1.80 % \$10 billion \$75 billion Overnight 10/1/2019 8:15 - 8:30 10/1/2019 1.02/2019 1.80 % \$10 billion \$75 billion Overnight 10/1/2019 8:15 - 8:30 10/1/2019 1.02/2019 1.80 % \$10 billion \$75 billion Overnight 9/30/2019 7:45 - 8:00 9/30/2019 10/1/2019 1.80 % \$15 billion \$100 billion Overnight 9/30/2019 8:00 - 8:15 9/27/2019 10/11/2019 1.85 % \$10 billion \$60 billion Overnight 9/26/2019 8:00 - 8:15 9/26/2019 10/10/2019 1.85 % \$10 billion \$60 billion Term 9/26/2019 8:30 - 8:45 9/26/2019 10/10/2019 1.85 % \$10 billion \$60 billion Overnight 9/26/2019 8:30 - 8:45 9/26/2019 10/10/2019 1.80 % \$10 billion \$75 billion Overnight 9/26/2019 8:30 - 8:45 9/26/2019							OPERATION
a.m. a.m. Overnight 10/1/2019 8:15 · 8:30 10/1/2019 1.80 % \$10 billion \$75 billion Overnight 9/30/2019 7:45 · 8:00 9/30/2019 10/1/2019 1.80 % \$15 billion \$100 billion Term 9/27/2019 8:00 · 8:15 9/27/2019 10/11/2019 1.85 % \$10 billion \$60 billion Overnight 9/27/2019 8:30 · 8:45 9/27/2019 10/11/2019 1.85 % \$10 billion \$60 billion Overnight 9/26/2019 8:30 · 8:45 9/27/2019 10/10/2019 1.80 % \$15 billion \$100 billion Overnight 9/26/2019 8:30 · 8:45 9/26/2019 10/10/2019 1.80 % \$10 billion \$60 billion Overnight 9/26/2019 8:30 · 8:45 9/26/2019 10/10/2019 1.80 % \$10 billion \$10 billion Overnight 9/26/2019 8:30 · 8:45 9/26/2019 9/27/2019 1.80 % \$10 billion \$75 billion Overnight 9/24/2019 8:00 · 8:15 <t< td=""><td>Overnight</td><td>10/3/2019</td><td>10/3/2019</td><td>10/4/2019</td><td>1.80 %</td><td>\$10 billion</td><td>\$75 billion</td></t<>	Overnight	10/3/2019	10/3/2019	10/4/2019	1.80 %	\$10 billion	\$75 billion
a.m. a.m. Overnight 9/30/2019 7:45 - 8:00 a.m. 9/30/2019 1.80 % \$15 billion \$100 billion Term 9/27/2019 8:00 - 8:15 a.m. 9/27/2019 10/1/2019 1.85 % \$10 billion \$60 billion Overnight 9/27/2019 8:30 - 8:45 a.m. 9/27/2019 10/1/2019 1.80 % \$15 billion \$100 billion Overnight 9/26/2019 8:30 - 8:45 a.m. 9/26/2019 10/10/2019 1.80 % \$10 billion \$60 billion Overnight 9/26/2019 8:30 - 8:45 a.m. 9/26/2019 10/10/2019 1.80 % \$10 billion \$60 billion Overnight 9/26/2019 8:30 - 8:45 9/26/2019 9/27/2019 1.80 % \$10 billion \$100 billion Overnight 9/26/2019 8:15 - 8:30 a.m. 9/25/2019 9/26/2019 1.80 % \$10 billion \$75 billion Term 9/24/2019 8:00 - 8:15 9/24/2019 10/8/2019 1.80 % \$10 billion \$75 billion Overnight 9/24/2019 8:30	Overnight	10/2/2019	10/2/2019	10/3/2019	1.80 %	\$10 billion	\$75 billion
a.m.Term9/27/20198:00 - 8:15 a.m.9/27/201910/11/20191.85 %\$10 billion\$60 billionOvernight9/27/20198:30 - 8:45 a.m.9/27/20199/30/20191.80 %\$15 billion\$100 billionTerm9/26/20198:00 - 8:15 a.m.9/26/201910/10/20191.85 %\$10 billion\$60 billionOvernight9/26/20198:00 - 8:15 a.m.9/26/201910/10/20191.85 %\$10 billion\$60 billionOvernight9/26/20198:30 - 8:45 a.m.9/26/20199/27/20191.80 %\$15 billion\$100 billionOvernight9/25/20198:15 - 8:30 a.m.9/25/20199/26/20191.80 %\$10 billion\$75 billionTerm9/24/20198:00 - 8:15 a.m.9/24/201910/8/20191.85 %\$5 billion\$30 billionOvernight9/24/20198:00 - 8:15 a.m.9/24/20191.80 %\$10 billion\$75 billionOvernight9/24/20198:00 - 8:15 a.m.9/24/20191.80 %\$10 billion\$75 billion	Overnight	10/1/2019	10/1/2019	10/2/2019	1.80 %	\$10 billion	\$75 billion
a.m. Overnight 9/27/2019 8:30 - 8:45 9/27/2019 9/30/2019 1.80 % \$15 billion \$100 billion Term 9/26/2019 8:00 - 8:15 9/26/2019 10/10/2019 1.85 % \$10 billion \$60 billion Overnight 9/26/2019 8:30 - 8:45 9/26/2019 10/10/2019 1.85 % \$10 billion \$60 billion Overnight 9/26/2019 8:30 - 8:45 9/26/2019 9/27/2019 1.80 % \$15 billion \$100 billion Overnight 9/25/2019 8:15 - 8:30 9/25/2019 9/26/2019 1.80 % \$10 billion \$75 billion Term 9/24/2019 8:00 - 8:15 9/24/2019 10/8/2019 1.85 % \$10 billion \$75 billion Overnight 9/24/2019 8:00 - 8:15 9/24/2019 10/8/2019 1.80 % \$10 billion \$75 billion	Overnight	9/30/2019	9/30/2019	10/1/2019	1.80 %	\$15 billion	\$100 billion
a.m. a.m. Term 9/26/2019 8:00 - 8:15 9/26/2019 10/10/2019 1.85 % \$10 billion \$60 billion Overnight 9/26/2019 8:30 - 8:45 9/26/2019 9/27/2019 1.80 % \$15 billion \$100 billion Overnight 9/25/2019 8:15 - 8:30 9/25/2019 9/26/2019 1.80 % \$10 billion \$75 billion Term 9/24/2019 8:00 - 8:15 9/24/2019 10/8/2019 1.85 % \$5 billion \$30 billion Overnight 9/24/2019 8:30 - 8:45 9/24/2019 1.80 % \$10 billion \$75 billion	Term	9/27/2019	9/27/2019	10/11/2019	1.85 %	\$10 billion	\$60 billion
a.m. Overnight 9/26/2019 8:30 - 8:45 a.m. 9/26/2019 9/27/2019 1.80 % \$15 billion \$100 billion Overnight 9/25/2019 8:15 - 8:30 a.m. 9/25/2019 9/26/2019 1.80 % \$10 billion \$75 billion Term 9/24/2019 8:00 - 8:15 a.m. 9/24/2019 10/8/2019 1.85 % \$5 billion \$30 billion Overnight 9/24/2019 8:30 - 8:45 9/24/2019 1.80 % \$10 billion \$75 billion	Overnight	9/27/2019	9/27/2019	9/30/2019	1.80 %	\$15 billion	\$100 billion
a.m. a.m. Overnight 9/25/2019 8:15 - 8:30 a.m. 9/25/2019 9/26/2019 1.80 % \$10 billion \$75 billion Term 9/24/2019 8:00 - 8:15 a.m. 9/24/2019 10/8/2019 1.85 % \$5 billion \$30 billion Overnight 9/24/2019 8:30 - 8:45 9/24/2019 9/25/2019 1.80 % \$10 billion \$75 billion	Term	9/26/2019	9/26/2019	10/10/2019	1.85 %	\$10 billion	\$60 billion
a.m. a.m. Term 9/24/2019 8:00 - 8:15 9/24/2019 10/8/2019 1.85 % \$5 billion \$30 billion Overnight 9/24/2019 8:30 - 8:45 9/24/2019 9/25/2019 1.80 % \$10 billion \$75 billion	Overnight	9/26/2019	9/26/2019	9/27/2019	1.80 %	\$15 billion	\$100 billion
a.m. Overnight 9/24/2019 8:30 - 8:45 9/24/2019 9/25/2019 1.80 % \$10 billion \$75 billion	Overnight	9/25/2019	9/25/2019	9/26/2019	1.80 %	\$10 billion	\$75 billion
·····,	Term	9/24/2019	9/24/2019	10/8/2019	1.85 %	\$5 billion	\$30 billion
	Overnight	9/24/2019	9/24/2019	9/25/2019	1.80 %	\$10 billion	\$75 billion

• Are comparisons to the liquidity issues of 2008 appropriate?

- FTSM First Trust Enhanced Short Maturity ETF
- <u>https://www.ftportfolios.com/retail/etf/etfsummary.aspx?Ticker=FTSM</u>